





Save space and money with S4OPTIK's smart combos featuring superior examination chairs combined with precisely engineered instrument arms.

The small 44.8" (113.7cm) footprint provides efficient functionality and optimal patient comfort.







- Enjoy smooth, virtually silent lifting with the S4OPTIK 1000-CH Examination Chair, featuring the Swiss-made KleenTech® lift system
- Offer comfort and flexibility with upholstered, individually retractable armrests
- Rely on solid construction for fullysupported ingress and egress
- Capacity up to 560lbs (254kg)
- Chair seat raises to 31.3" (79.5cm) and lowers to 19.5" (49.5cm)







# chair options Combo 1800-CB

#### ombo 1800-CB Manual Recline

- Recline up to 40° with the S4OPTIK 1800-CH Examination Chair's pneumatically assisted pivot tilting mechanism and onehanded control and release mechanism
- Lift with ease using the strong, yet silent power lift system with sensible height control locations
- Improved headrest design, intelligent rotation lock, robust footrest and functional armrests







### chair **options**Combo 2500-CB

#### Motorised recline

• Recline with ease thanks to the precision engineered motorized auto recline system

• Extend from seated to supine, and any position in between

• Simply press the membrane switch on either side of the chair to recline, return or

• Lift with ease using the strong, yet silent power lift system with sensible height control locations

• Improved headrest design, intelligent





## stand features

Slit Lamp Arm

- Add a superior achievement in engineering to your practice with this fully counterbalanced arm featuring full function and range
- Convenient lock/release mechanism at your fingertips
- Easily accommodate all patients, including those in wheelchairs, with 13.5" (34.2cm) range of travel and counter balance up to 60lbs (27.2kg)
- Choose from right-handed or lefthanded up/down switch configuration with reversible arm positioning







### stand features

Upper Arm (Refractor)

- Support natural and comfortable hand movements with the lock/ release lever
- Engage a single lock mechanism in all three dimensions (forward/ backward/vertical)
- Enjoy precise and effortless
   positioning with the 12.5" (31.75cm)
   vertical range and counter balance
   up to 20lbs (9.1kg)





three rechargeable wells for hand instruments

up/down and auto return for chair

■ BIO power source with rheostat

overhead light control with rheostat

main power on/off switching











# console options Extra

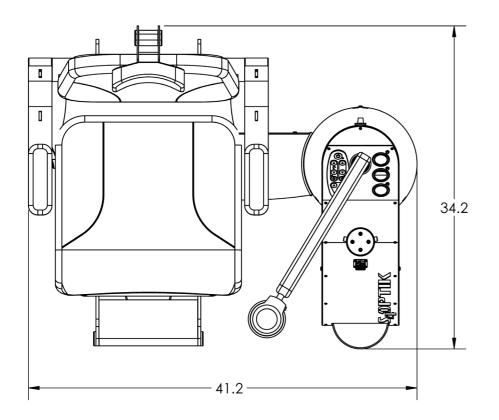
Features

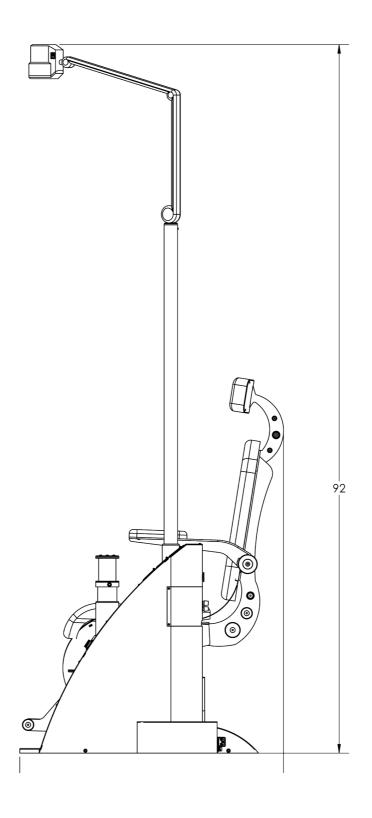
Storage Tray

Optional 3rd arm

■ BIO Hanger





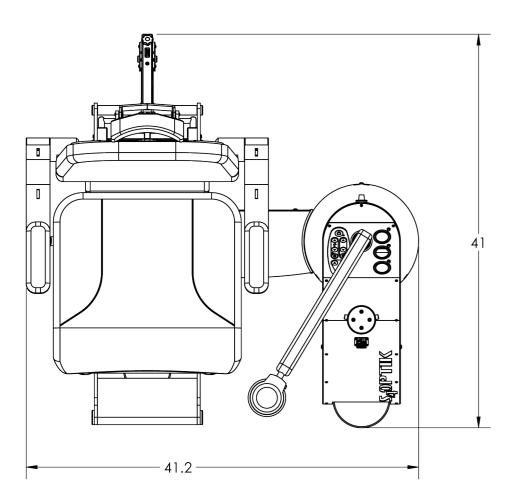


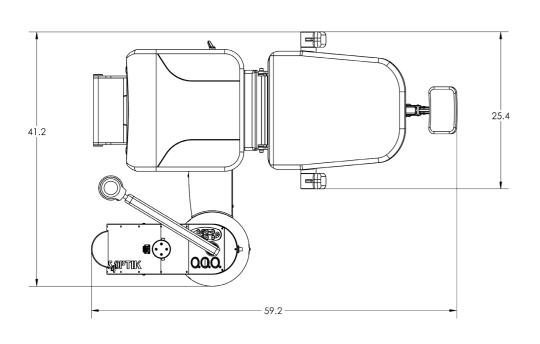
Shipping Weight: 445lbs Gross Weight: 430lbs

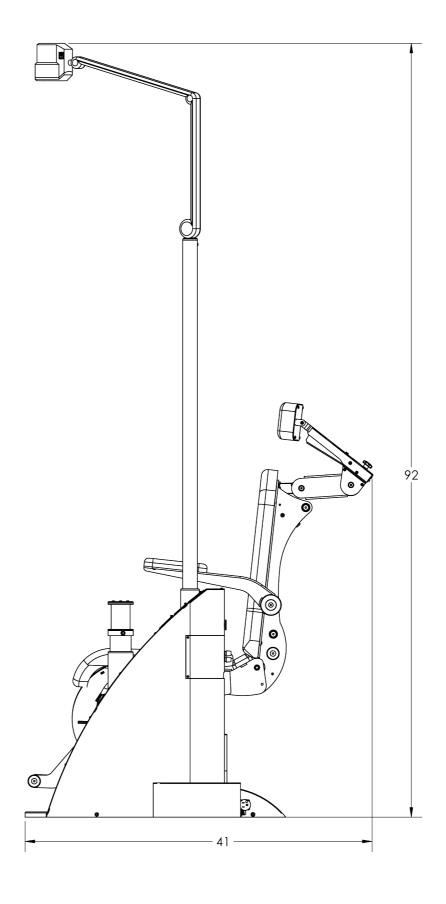
Height Console: 29"

Height Pole: 68"



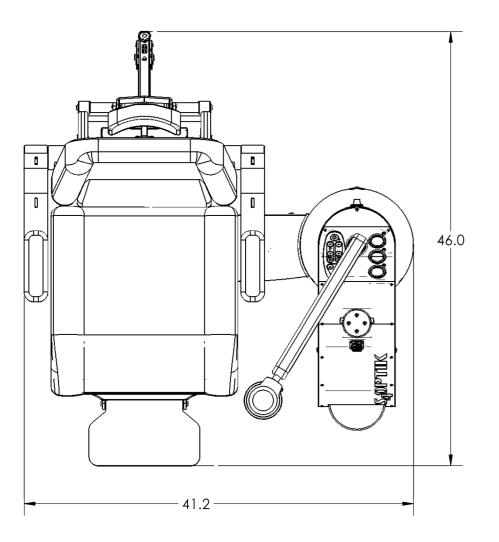


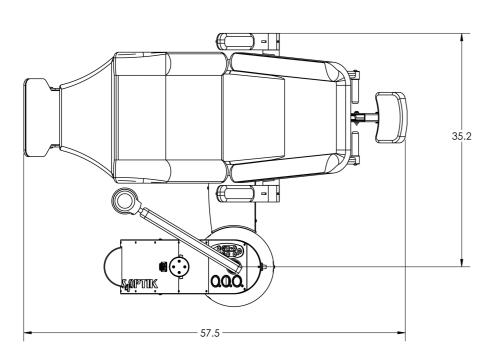


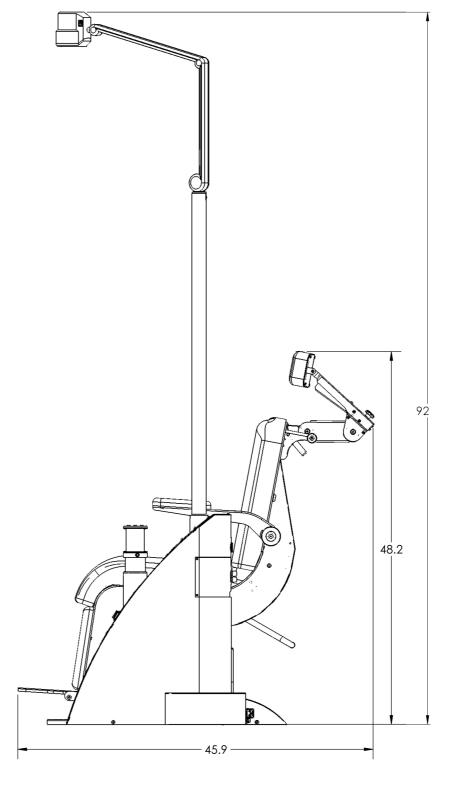


Shipping Weight: 465lbs Gross Weight: 405lbs Height Console: 29" Height Pole: 68"





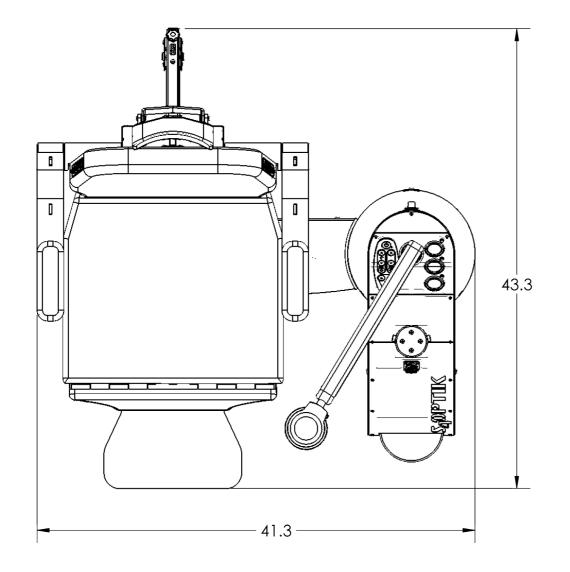


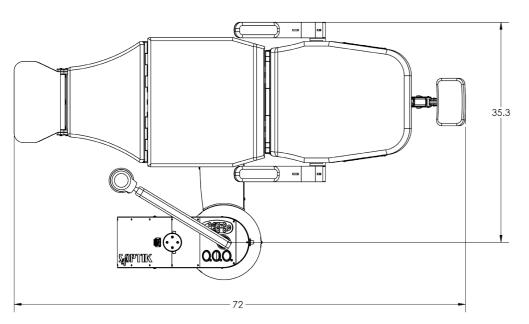


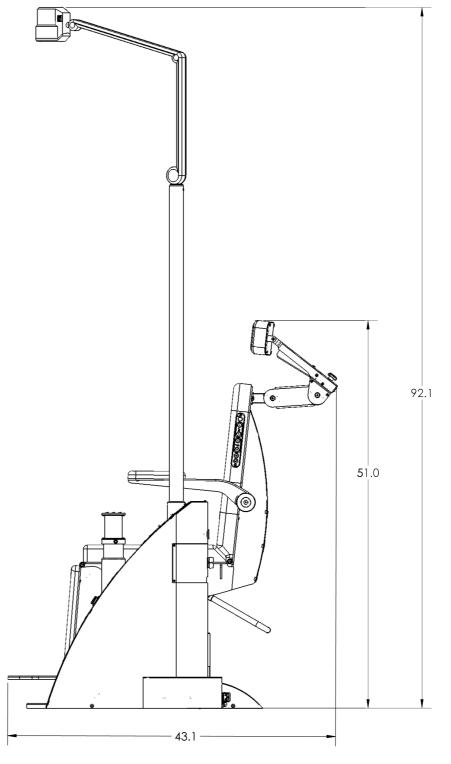
Shipping Weight: 475lbs Gross Weight: 400lbs Height Console: 29"

Height Pole: 68"









Shipping Weight: 490lbs Gross Weight: 430lbs Height Console: 29" Height Pole: 68"